

# WORLD SHOOT XVII 2014 Monument Stage SEVEN



START POSITION: Standing anywhere in A

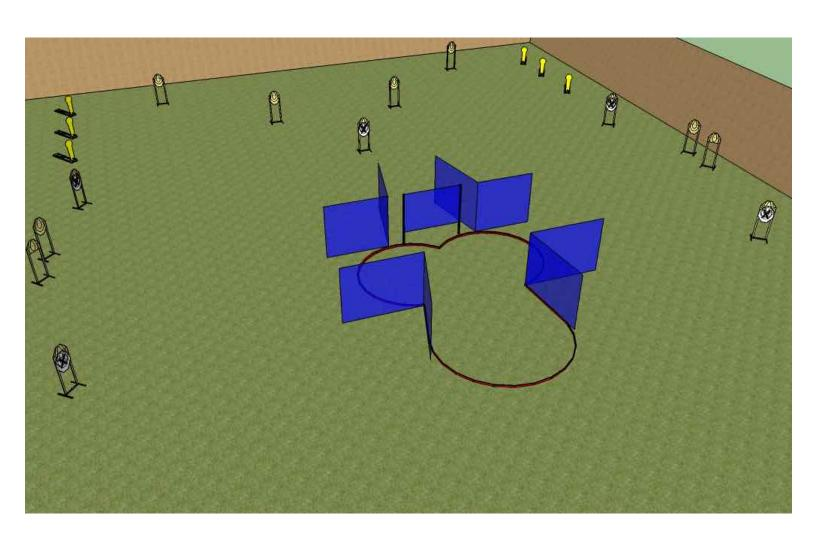
STAGE PROCEDURE: On signal, engage targets from

within shooting area.

GUN READY CONDITION: Loaded and holstered

SCORING: 32 rounds, 160 points

TARGETS: 13 IPSC targets, 6 IPSC poppers





#### WORLD SHOOT XVII 2014 Hold on Tight Stage EIGHT



START POSITION: Standing anywhere in A

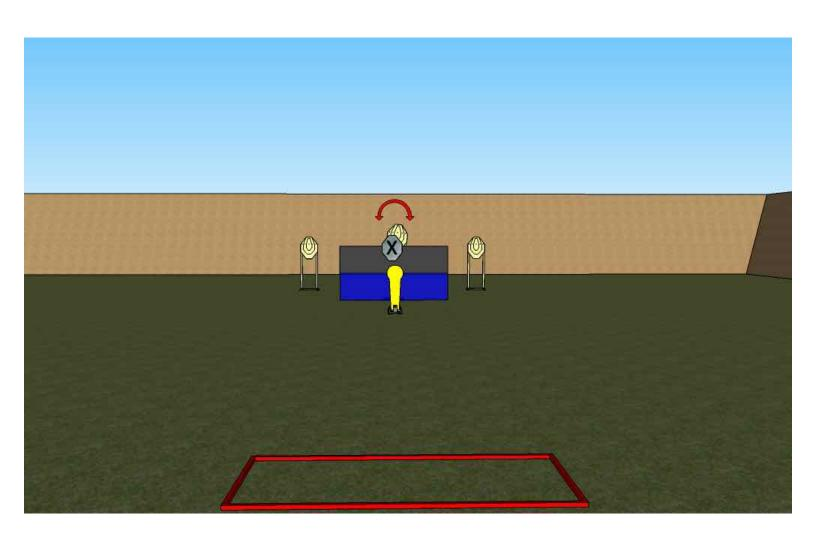
STAGE PROCEDURE: On signal, engage targets from within shooting area with STRONG HAND UNSUPPORTED ONLY. P1 activates swinger T2 which remains visible.

Stationary No Shoot target is steel.

**GUN READY CONDITION: Loaded and holstered** 

SCORING: 7 rounds 35 points

TARGETS: 3 IPSC targets, 1 IPSC popper





#### **WORLD SHOOT XVII 2014** La Brea Stage NINE



START POSITION: Standing in A, both heels touching fault line

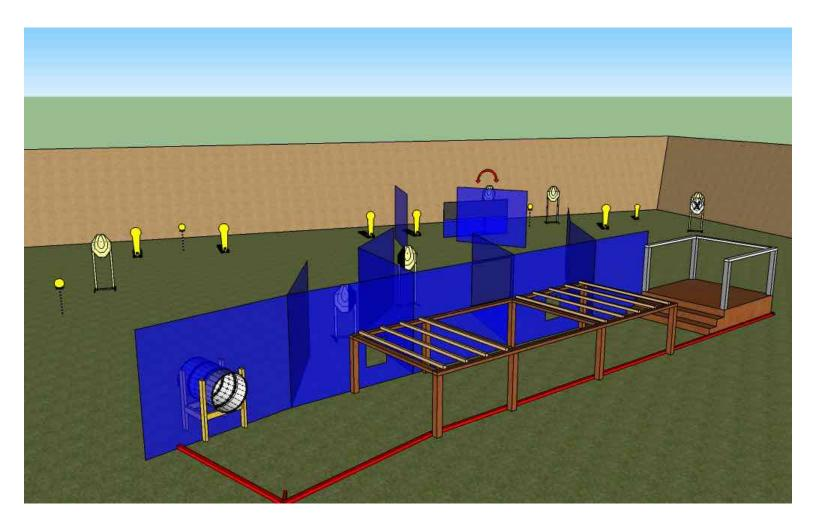
STAGE PROCEDURE: In signal engage targets from within GUN READY CONDITION: Loaded and holstered

shooting area

SCORING: 21 rounds, 105 points

TARGETS: 6 IPSC targets, 5 IPSC poppers, 3 IPSC

plates, 1 IPSC mini popper





#### WORLD SHOOT XVII 2014 Hang On Stage TEN



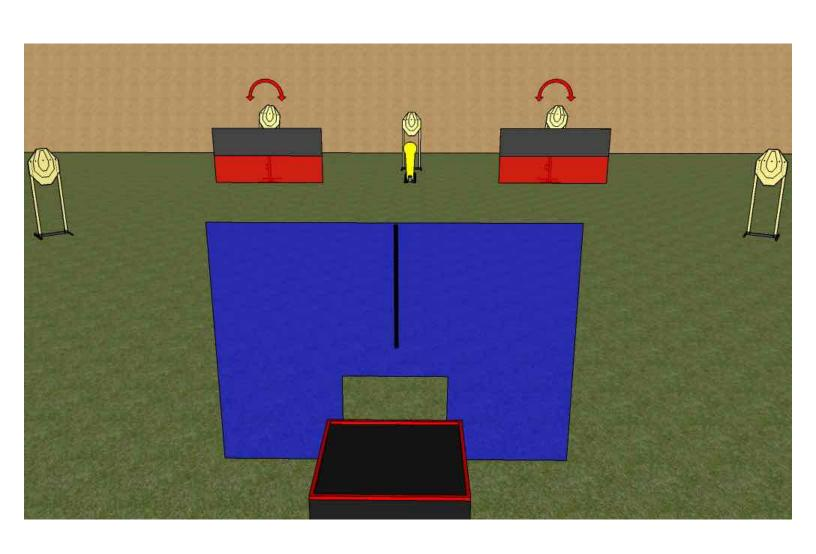
START POSITION: Standing on platform holding rope in weak hand.

STAGE PROCEDURE: On signal engage targets from within shooting area. P1 activates swingers T2 and 4 which remain visible.

**GUN READY CONDITION: Loaded and holstered** 

SCORING: 11 rounds, 55 points

TARGETS: 5 IPSC target, 1 IPSC popper





## WORLD SHOOT XVII 2014 Tinsel Town Stage ELEVEN



START POSITION: Laying on bed at A, fingers crossed behind head.

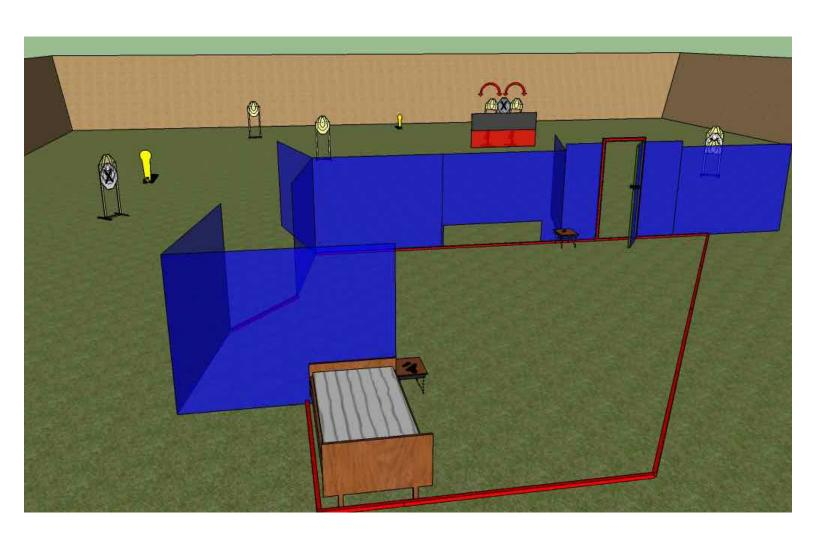
STAGE PROCEDURE: On signal, engage targets from within shooting area. MP1 activates swinging targets T4 and 5 which remain visible. Steel no shoot with swingers is stationary.

GUN READY CONDITION: UNloaded on table T1. Magazines placed on tables T1 and 2

SCORING: 16 rounds, 80 points

TARGETS: 7 IPSC targets, 1 IPSC popper, 1 IPSC mini

popper





## WORLD SHOOT XVII 2014 Lady Liberty Stage TWELVE



START POSITION: Standing in A, hands on X's, toes touching fault line.

STAGE PROCEDURE: On signal, engage targets from within shooting area. P1 activates T1, P2 activates T2. T1 and 2 are clam shell targets that have a portion of the scoring zone visible after activation.

**GUN READY CONDITION: Loaded and holstered** 

SCORING: 10 rounds, 50 points

TARGETS: 4 IPSC targets, 2 IPSC poppers

