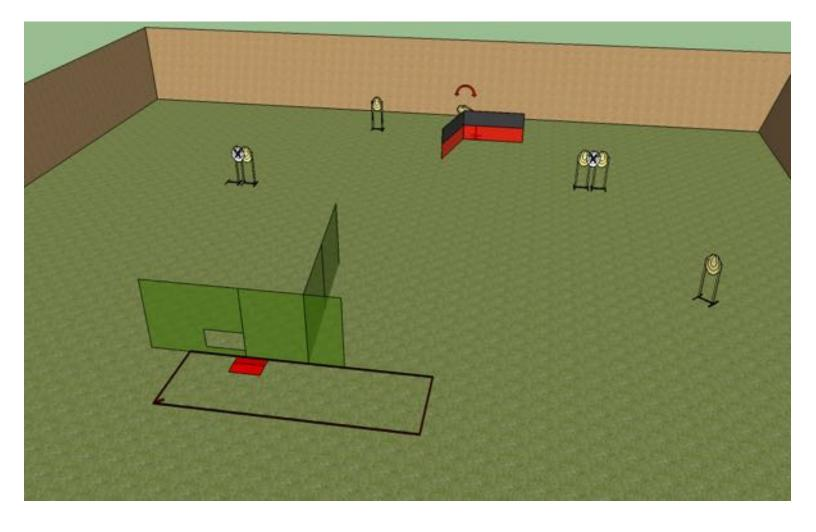




START POSITION: Standing in A, heels touching rear fault line	
STAGE PROCEDURE: On signal, engage targets from within shooting area. Stomp pad activates swinger T3 which remains visible.	GUN READY CONDITION: Loaded and holstered
	SCORING: 12 rounds, 60 points TARGETS: 6 IPSC targets



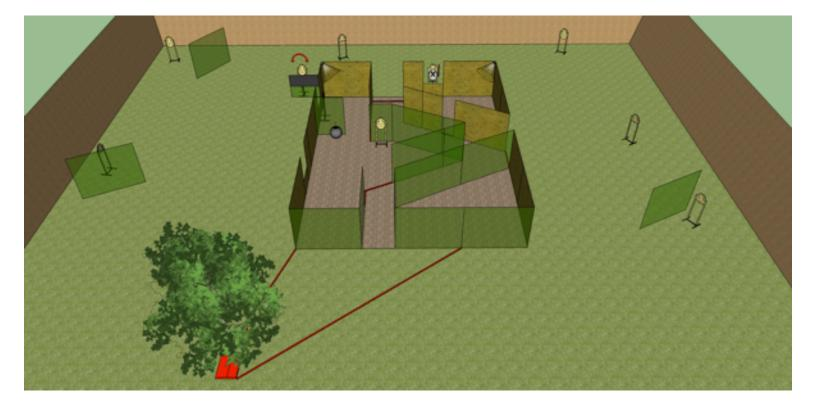


## WORLD SHOOT XVII 2014 Trick or Treat Stage TWO



START POSITION: Standing on activating pad. Pumpkin in strong hand, other hand at side.

STAGE PROCEDURE: On signal, engage targets from	GUN READY CONDITION: Loaded and holstered.
within shooting area. Stepping off activating pad activates	
swinger T3 and Bobber T7. Both targets remain visible.	SCORING: 20 rounds, 100 points
	TARGETS: 10 IPSC targets

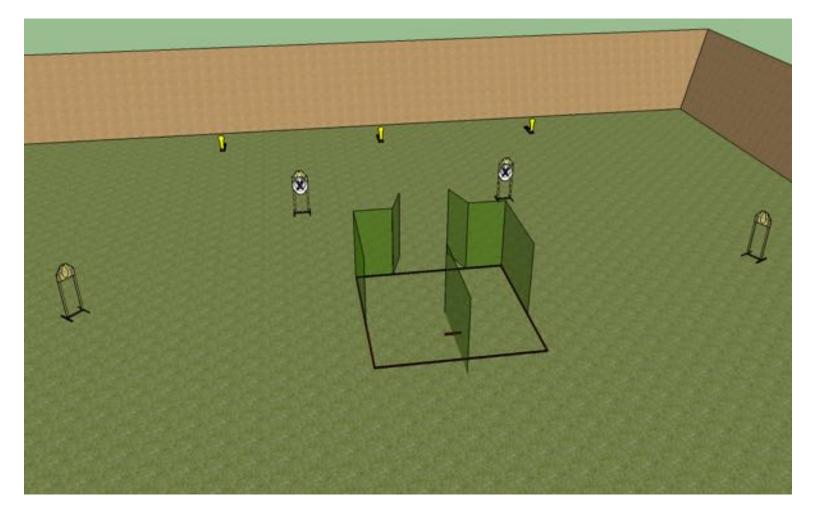




## WORLD SHOOT XVII 2014 Chi Town Stage THREE



START POSITION: Standing, hands touching X's.		
STAGE PROCEDURE: On signal, engage targets from within the shooting area.	GUN READY CONDITION: Loaded and holstered.	
	SCORING: 11 rounds, 55 points TARGETS: 4 IPSC targets, 3 IPSC mini poppers	

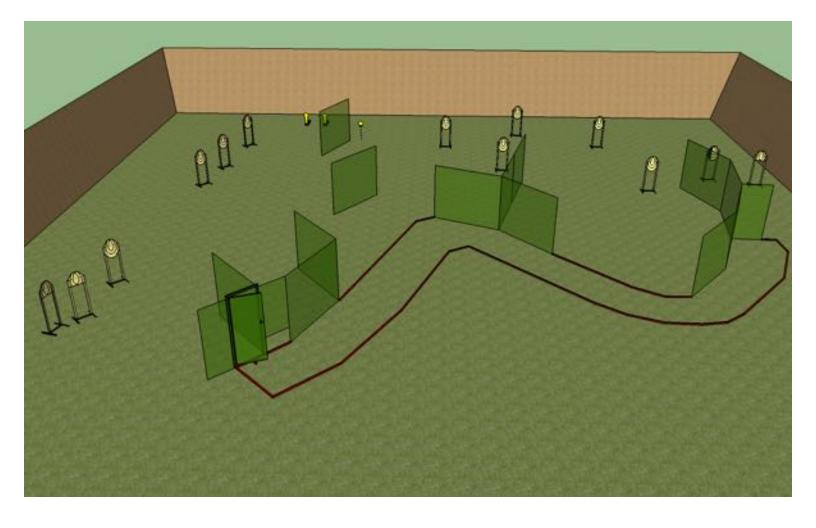




## WORLD SHOOT XVII 2014 Peace Pipe Stage FOUR



START POSITION: Standing in A strong hand holding the door knob.	
STAGE PROCEDURE: On signal, engage targets from within shooting area.	GUN READY CONDITION: Loaded and holstered.
	SCORING: 29 rounds, 145 points TARGETS: 13 IPSC targets, 1 IPSC plate, 2 IPSC mini poppers

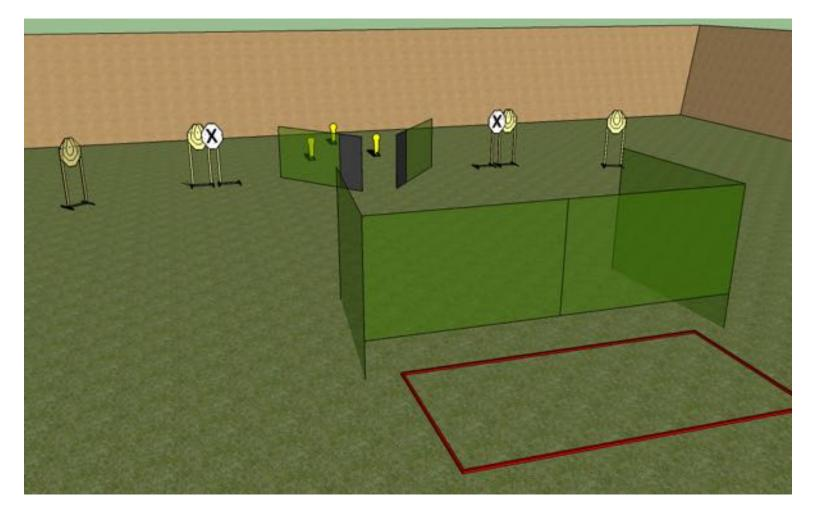




## WORLD SHOOT XVII 2014 Area 51 Stage FIVE



START POSITION: Standing anywhere in A	
STAGE PROCEDURE: On signal, engage targets from within shooting area.	GUN READY CONDITION: Loaded and holstered.
	SCORING: 11 rounds, 55 points TARGETS: 4 IPSC targets, 3IPSC mini poppers







START POSITION: Standing in A, toes touching fault line.	
STAGE PROCEDURE: On signal engage targets from within the shooting area. MP1 activates swinger T2, MP2 activates swinger T7. Both swingers remain visible.	GUN READY CONDITION: Loaded and holstered
	SCORING: 18 rounds, 90 points TARGETS: 8 IPSC targets, 2 IPSC mini poppers

