STAGE 1 - Medium Course

Start Position: Facing downrange, heels touching the marks.

Stage Procedure: Upon start signal, proceed.

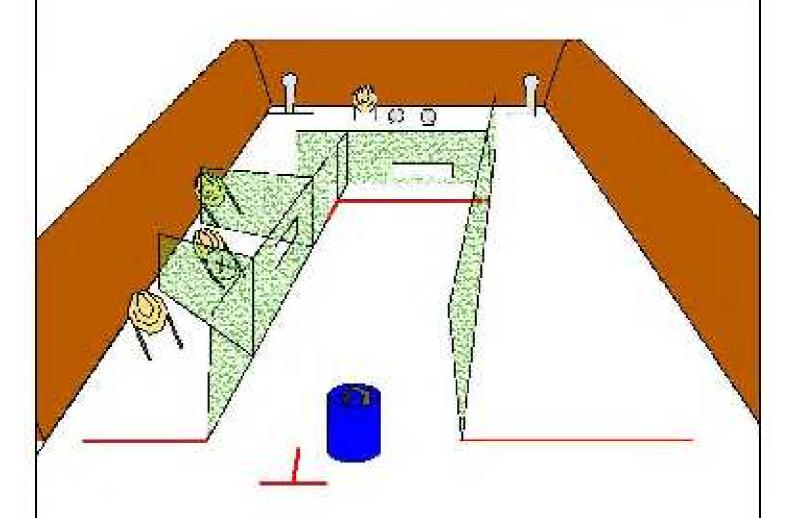
Handgun Ready Condition: Loaded and Holstered.

Targets: 12 ipsc targets.

Targets: 12 ipsc targets.
Minimum Rounds: 24
Max Points = 120

Decigo : Patrick Macloc!

Phones 5507 de 16



STAGE 2 - Short Course

Start Position: Facing downrange, heels touching the marks.

Stage Procedure: Upon start signal, proceed.

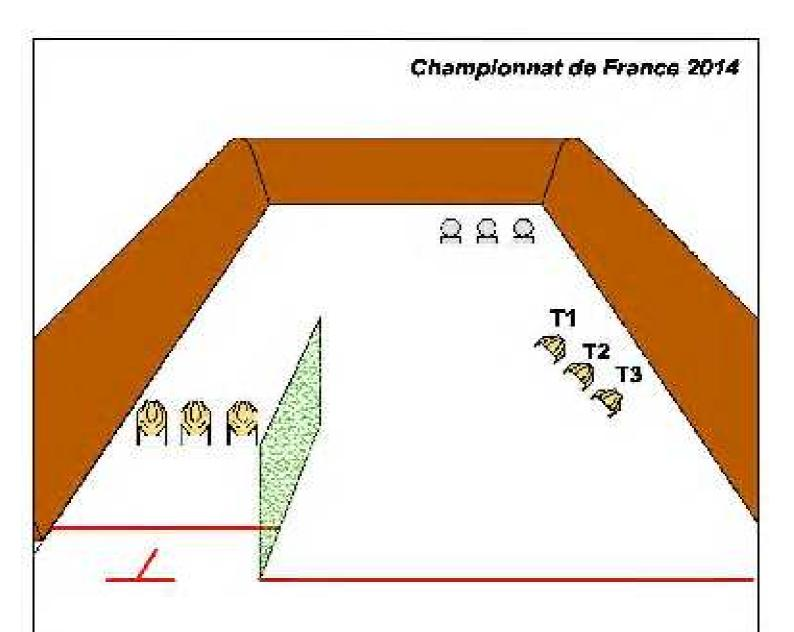
Handgun Ready Condition: Totally empty flat on the barrel, all magazines also on

the barrel.

Targets: 4 ipsc targets, 2 plates, 2 ipsc poppers.

Minimum Rounds: 12 Max Points = 60

> Design : Raymond Priser Design (#2027):36



STAGE 3 - Short Course

Start Position: Facing downrange, heels touching the marks.

Stage Procedure: Upon start signal, proceed.

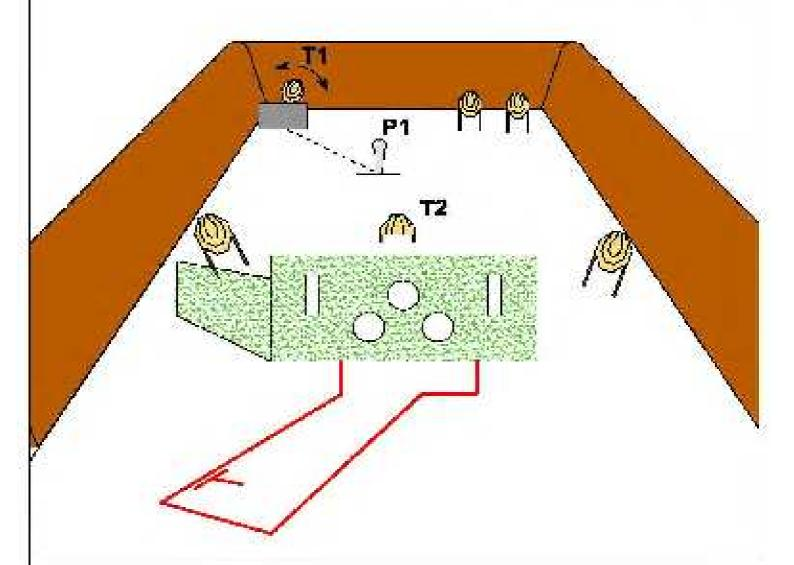
Handgun Ready Condition: Magazine inserted, chamber empty, loaded.

Targets: 6 ipsc targets, 3 plates.

Minimum Rounds: 12 Max Points = 60

T1,T2,T3 one shot minimum required.

Pengri: Patrick Matter!
Decem (M) M(M)



STAGE 4 - Short Course

Start Position: Facing downrange, heels touching the marks.

Stage Procedure: Upon start signal, proceed.

Handgun Ready Condition: Loaded and Holstered.

Targets: 6 ipsc targets, 1 ipsc popper.

Minimum Rounds: 12

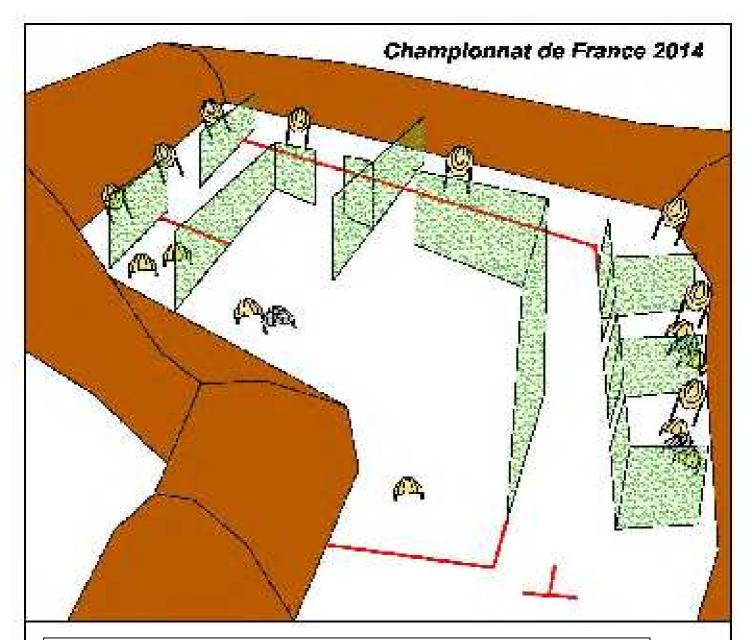
Max Points = 60

P1 will activate T1 wich will remain visible at rest.

T2 require one shot minimum.

Dealgm : Peerloit Mecloci

Decepia All Billionia



STAGE 5 - Long Course

Start Position: Facing downrange, heels touching the marks.

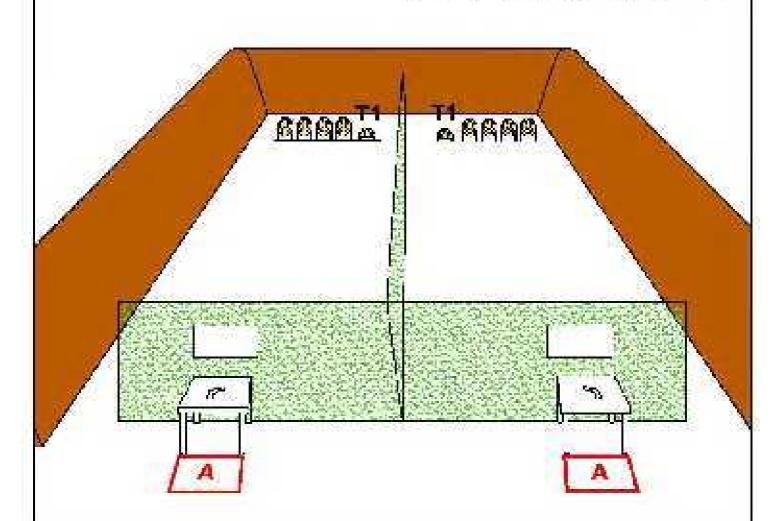
Stage Procedure: Upon start signal, proceed.

Handgun Ready Condition: Loaded and Holstered.

Targets: 16 ipsc targets.
Minimum Rounds: 32
Max Points = 160

Design : Patrick Mariner

Booth 150 Media



STAGE 6 - Short Course

Start Position: Standing in area A.

Stage Procedure: Upon start signal, proceed, strong hand only.

Handgun Ready Condition: Loaded, flat on the table as demonstrated.

Targets: 5 ipsc targets.
Minimum Rounds: 9
Max Points = 45

T1 will require one shot minimum.

STAGE 7 - Short Course

Start Position: Standing in area A.

Stage Procedure: Upon start signal, proceed, weak hand only.


Handgun Ready Condition: Loaded, flat on the table as demonstrated.

Targets: 5 ipsc targets.
Minimum Rounds: 9
Max Points = 45

T1 will require one shot minimum.

Design : Patrick Mactoci

Desar William



STAGE 6 - Short Course

Start Position: Standing in area A.

Stage Procedure: Upon start signal, proceed, strong hand only.

Handgun Ready Condition: Loaded, flat on the table as demonstrated.

Targets: 5 ipsc targets.
Minimum Rounds: 9
Max Points = 45

T1 will require one shot minimum.

STAGE 7 - Short Course

Start Position: Standing in area A.

Stage Procedure: Upon start signal, proceed, weak hand only.

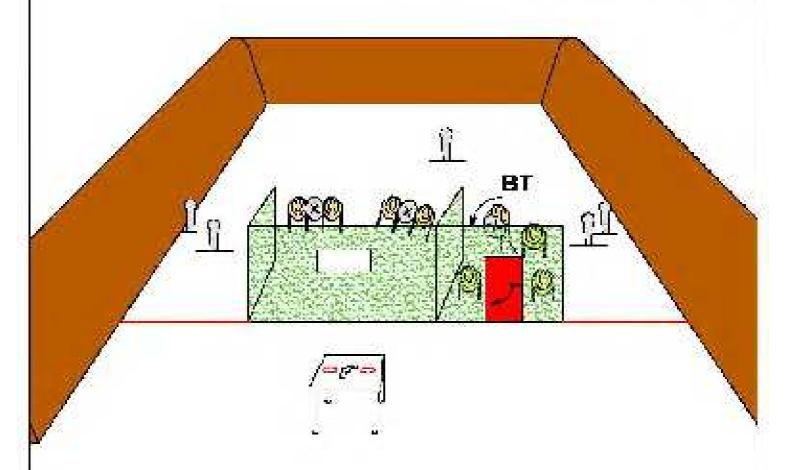
Handgun Ready Condition: Loaded, flat on the table as demonstrated.

Targets: 5 ipsc targets.
Minimum Rounds: 9
Max Points = 45

T1 will require one shot minimum.

Design : Patrick Mactoci

Desar William



STAGE 8 - Medium Course

Start Position: Standing, hands touching the marks as demonstrated.

Stage Procedure: Upon start signal, proceed.

Handgun Ready Condition: Loaded, flat on the table as demonstrated.

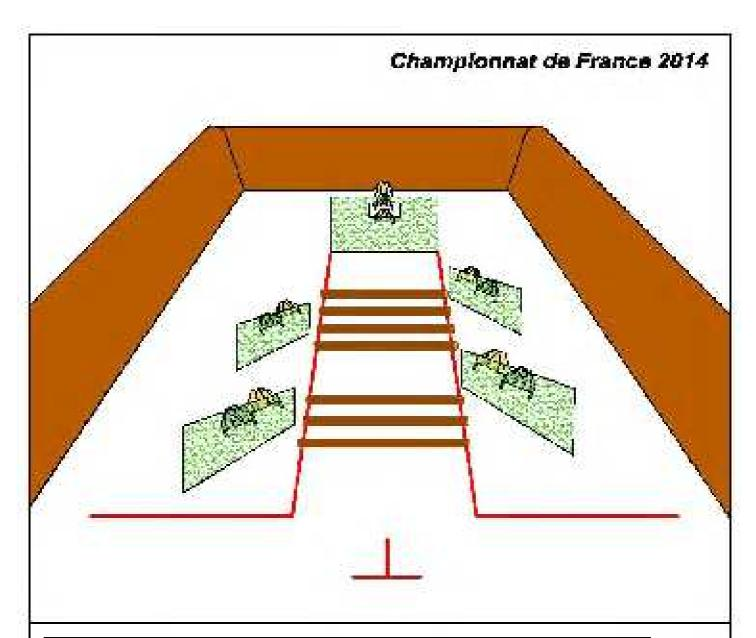
Targets: 8 ipsc targets, 5 ipsc poppers.

Minimum Rounds: 21 Max Points = 105

Open door will activate Bear Trap (B.T.).

Design : Petrick Cutcin

Diesein Saufillaufe



STAGE 9 - Short Course

Start Position: Facing downrange, heels touching the marks.

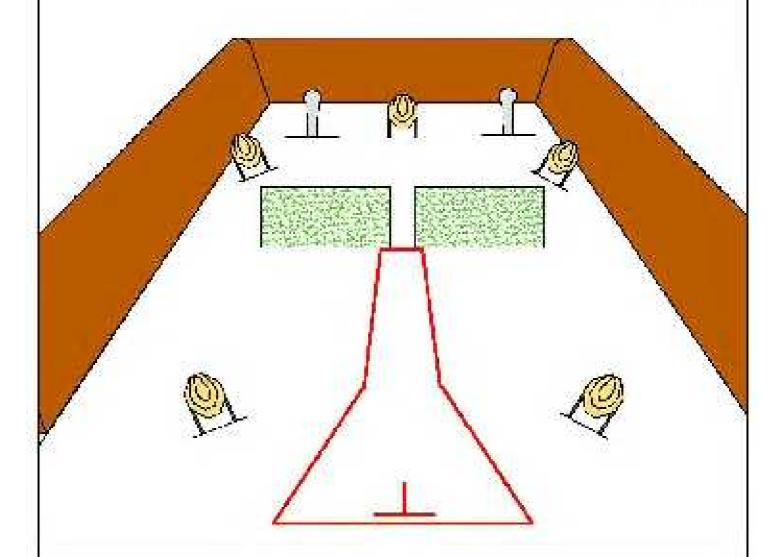
Stage Procedure: Upon start signal, proceed and step over the wooden obstacles.

Handgun Ready Condition: Loaded and Holstered.

Targets: 6 ipsc targets.
Minimum Rounds: 12
Max Points = 60

Ossign : Patrick Basical

Desein Michigan



STAGE 10 - Short Course

Start Position: Facing downrange, heels touching the marks. . Stage Procedure: Upon start signal, proceed. Handgun Ready Condition: Loaded and Holstered.

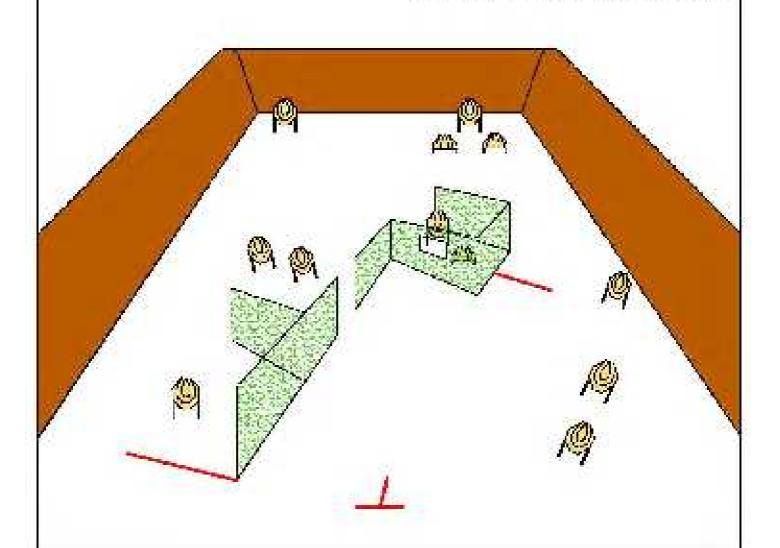
Targets: 5 ipsc targets, 2 ipsc poppers.

Minimum Rounds: 12

Max Points = 60

Design : Patrick Macked

Deesta Britishan



STAGE 11 - Medium Course

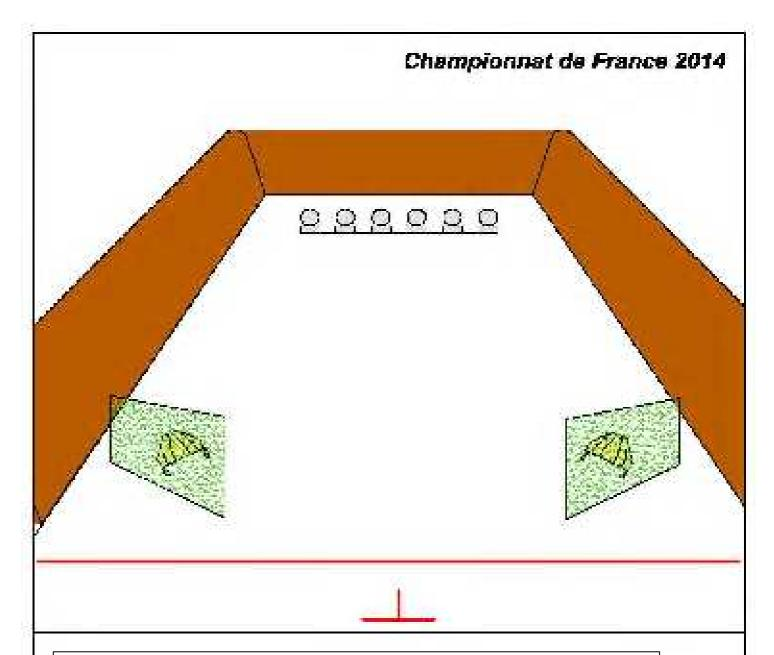
Start Position: Facing downrange, heels touching the marks. .

Stage Procedure: Upon start signal, proceed.

Handgun Ready Condition: Loaded and Holstered.

Targets: 12 ipsc targets.
Minimum Rounds: 24
Max Points = 120

Gesign : Petrick Mediesi



STAGE 12 - Short Course

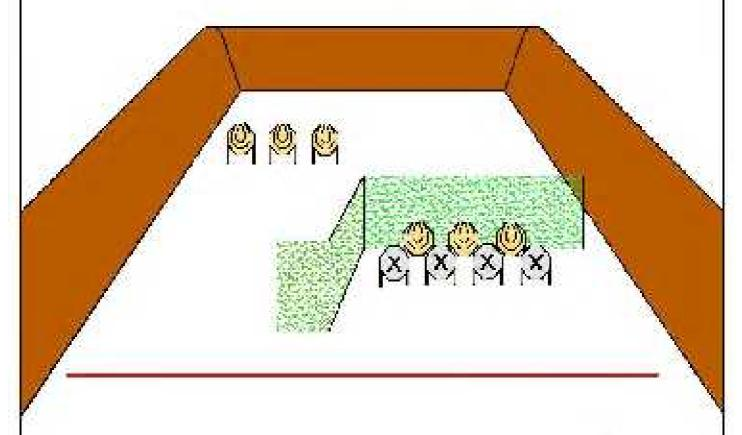
Start Position: Facing downrange, heels touching the marks. . **Stage Procedure:** Upon start signal, proceed.

Handgun Ready Condition: Loaded and Holstered.

Targets: 2 ipsc targets, 6 plates.

Minimum Rounds: 10 Max Points = 50

> Daskyn: Patrick Mecloci Docaln 器的图象的





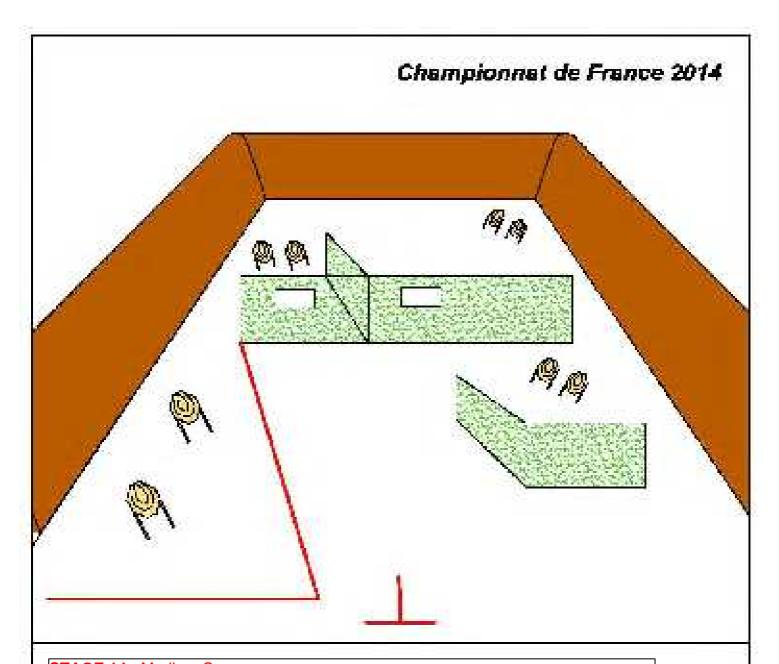
STAGE 13 - Short Course

Start Position: Standing as demonstrated in the designated area. **Stage Procedure:** Upon start signal, proceed.

Handgun Ready Condition: Loaded and Holstered.

Targets: 6 ipsc targets. Minimum Rounds: 12 Max Points = 60

Besign : Petrick Medical



STAGE 14 - Medium Course

Start Position: Facing downrange, heels touching the marks. .

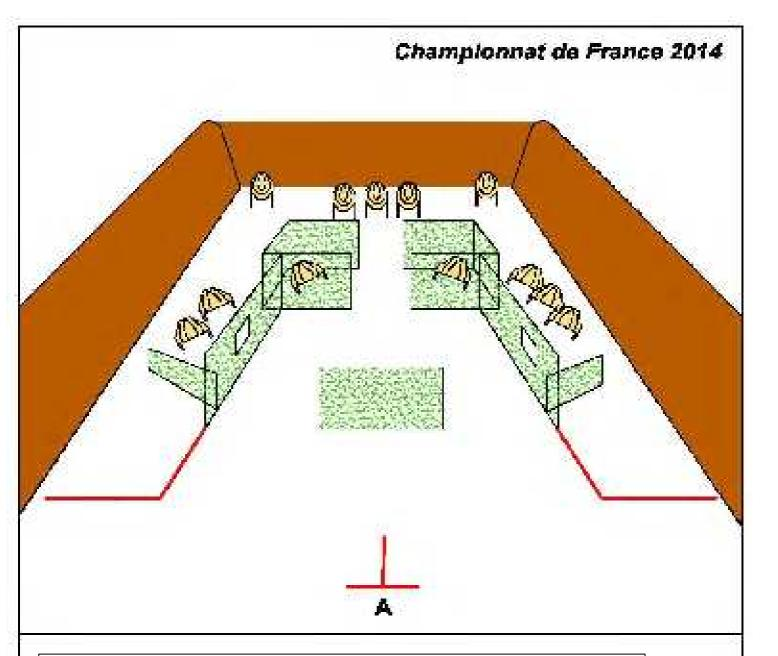
Stage Procedure: Upon start signal, proceed.

Handgun Ready Condition: Loaded and Holstered.

Targets: 8 ipsc targets.
Minimum Rounds: 16
Max Points = 80

Design : Patrick Macrocl

Deskin Machinetta



STAGE 15 - Medium Course

Start Position: Facing downrange, heels touching the marks. .

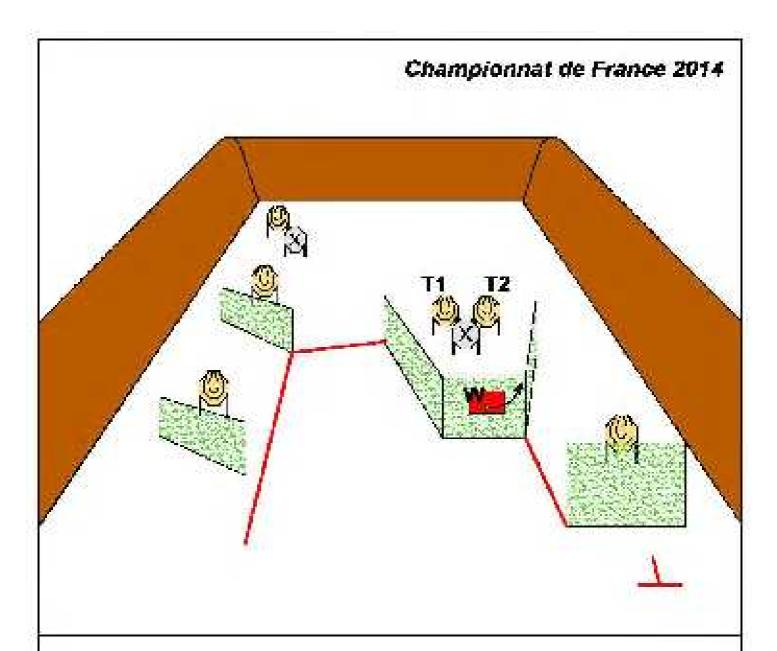
Stage Procedure: Upon start signal, proceed.

Handgun Ready Condition: Loaded and Holstered.

Targets: 12 ipsc targets.
Minimum Rounds: 24
Max Points = 120

Design : Petrick Macrisci

Desair Callings



STAGE 16 - Short Course

Start Position: Facing downrange, heels touching the marks. .

Stage Procedure: Upon start signal, proceed.

Handgun Ready Condition: Loaded and Holstered.

Targets: 6 ipsc targets.
Minimum Rounds: 12
Max Points = 60

Open window W to engage T1 and T2

Dealph : Petrick Medical

STAGE 17 - Short Course

Start Position: Facing downrange, heels touching the marks.

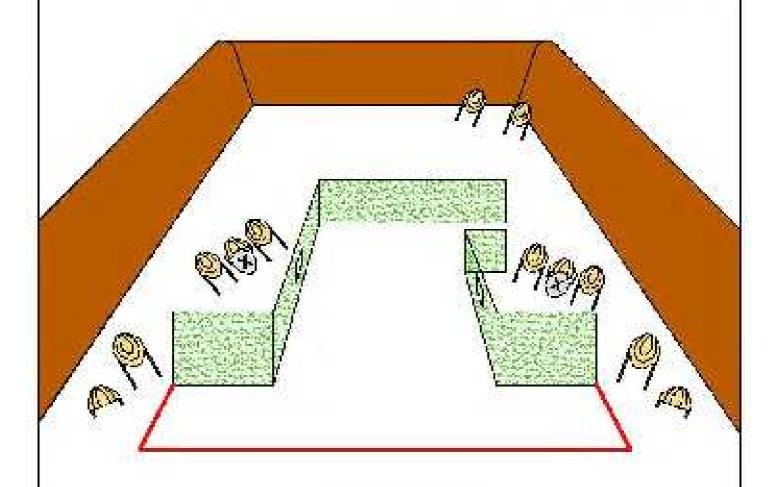
Stage Procedure: Upon start signal, proceed.

Handgun Ready Condition: Loaded and Holstered.

Targets: 6 ipsc targets.
Minimum Rounds: 12
Max Points = 60

Daulger: Patrick Massboot

Decain 基础的指示的



STAGE 18 - Medium Course

Start Position: Standing anywhere in the designated area.

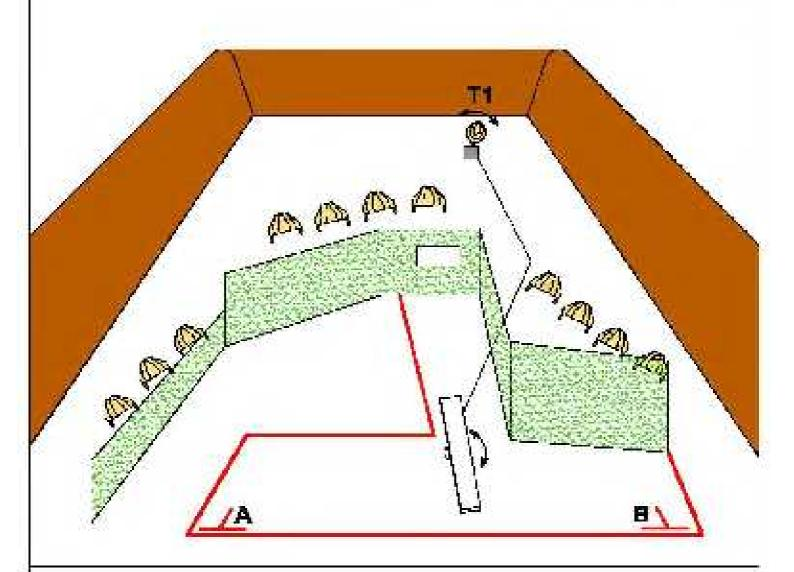
Stage Procedure: Upon start signal, proceed.

Handgun Ready Condition: Loaded and Holstered.

Targets: 12 ipsc targets.
Minimum Rounds: 24
Max Points = 120

Peerga : Petrick Meelect

Desein William



STAGE 19 - Short Course

Start Position: Facing downrange, heels touching the marks.

Stage Procedure: Upon start signal, proceed.

Handgun Ready Condition: Loaded and Holstered.

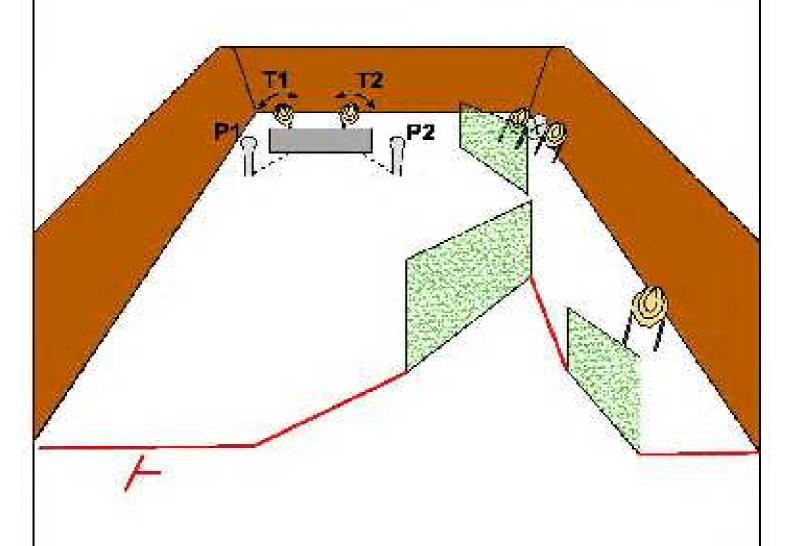
Targets: 12 ipsc targets.
Minimum Rounds: 12
Max Points = 60

The tilting platform will activate T1 wich will remain visible at rest.

All targets except T1 will require one round minimum.

Dosign : Patrick Mazioci

Court Palling in



STAGE 20 - Short Course

Start Position: Facing downrange, heels touching the marks.

Stage Procedure: Upon start signal, proceed.

Handgun Ready Condition: Loaded and Holstered.

Targets: 5 ipsc targets, 2 ipsc poppers.

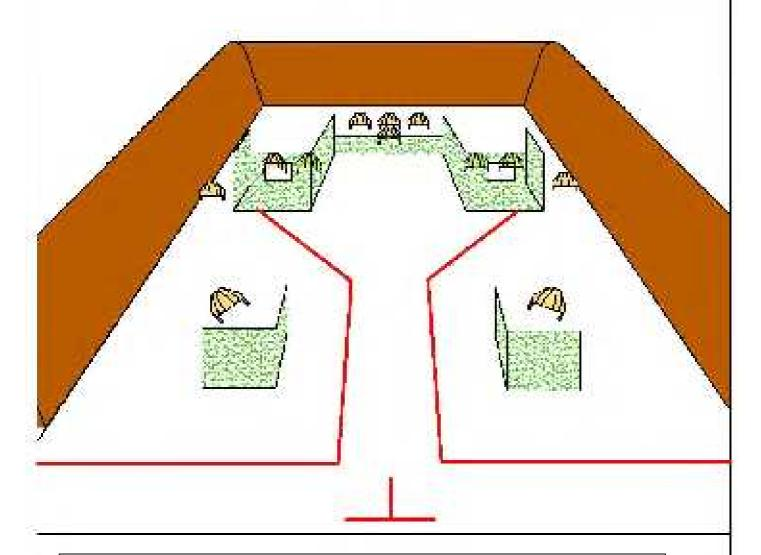
Minimum Rounds: 12

Max Points = 60

Popper 1 will activate T1 wich will remain visible at rest. Popper 2 will activate T2 wich will remain visible at rest.

Design : Patrick Maries:

Deemin Saides Mi



STAGE 21 - Medium Course

Start Position: Facing downrange, heels touching the marks.

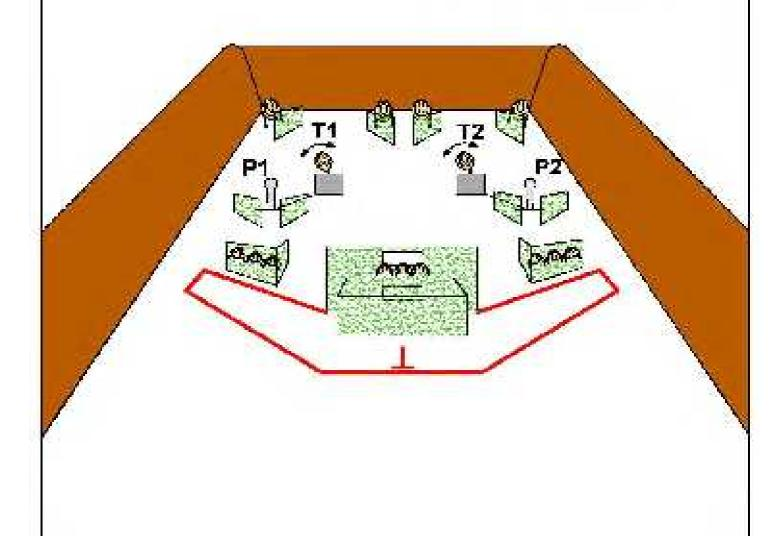
Stage Procedure: Upon start signal, proceed.

Handgun Ready Condition: Loaded and Holstered.

Targets: 12 ipsc targets.
Minimum Rounds: 24
Max Points = 120

Doniges: Patrick Mucicai

Doedn 45416646



STAGE 22 - Long Course

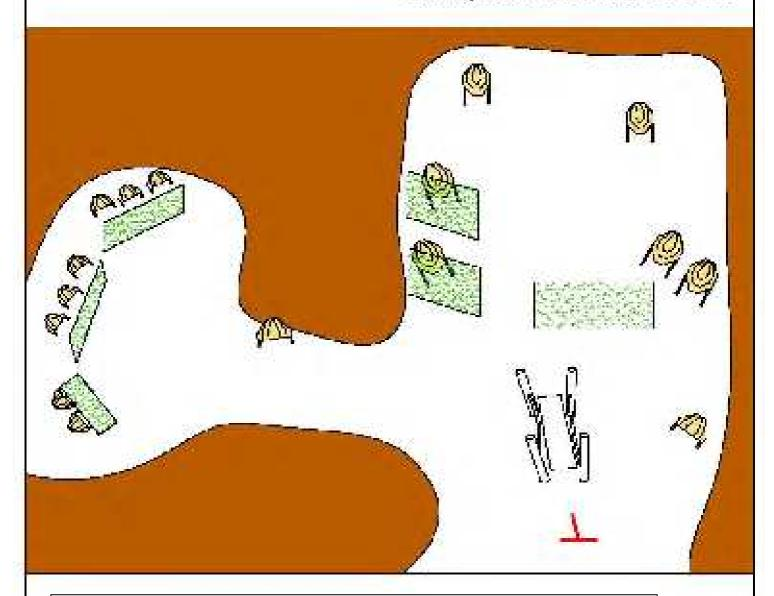
Start Position: Facing downrange, heels touching the marks.
Stage Procedure: Upon start signal, proceed. Handgun Ready Condition: Loaded and Holstered.

Targets: 15 ipsc targets, 2 ipsc poppers.

Minimum Rounds: 32 Max Points = 160

Popper 1 will activate T1 wich will remain visible at rest. Popper 2 will activate T2 wich will remain visible at rest.

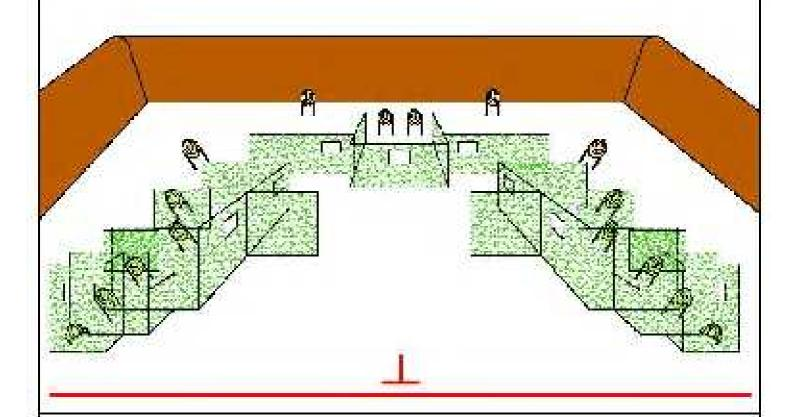
Design : Patrick Maclaci



STAGE 23 - Long Course
Start Position: Facing downrange, heels touching the marks.
Stage Procedure: Upon start signal, proceed.
Handgun Ready Condition: Loaded and Holstered.

Targets: 16 ipsc targets. Minimum Rounds: 32 Max Points = 160

Design : Petrick Macteal



STAGE 24 - Long Course
Start Position: Facing downrange, heels touching the marks.
Stage Procedure: Upon start signal, proceed.

Handgun Ready Condition: Loaded and Holstered.

Targets: 16 ipsc targets. Minimum Rounds: 32 Max Points = 160

Besign : Paulei Mechael

Description of the Contract of